
Product details:

Item No.: 825652 Model No.: K7 Technical data: Input:12V/1.5A

CCT: 3000/4200/5500K Luminous flux: 500Lm Max. Lighting power: 7.8W Max.

CRI: 80Ra

Tools list:




- 1: Pry piece
- 2: Screwdriver(PH0x75mm)
- 3: Soldering iron

Instructions on how to remove the light source:

Note:Please operate following steps when the product is powered off.


Step1: Pry the shell of lamp hold off directly with the pry piece.



Ste2: Remove the 6 screws with the screwdriver(PH0x75mm).



Step3: Use the soldering iron to unsolder.





LED1-C FH-K7-LEDCW-8-13

LED19-C

LED20-C

LED21-C LED13-C LED23-C LED24-C YXL2026-3

Step4: Now the light source was removed without being permanently damaged for verification purposes.

Red/Blue line: Positive pole " + " Green/Orange line: Negative pole "-"